FINANCIAL RESULTS Q3 2020

CEO Christian Rynning-Tønnesen

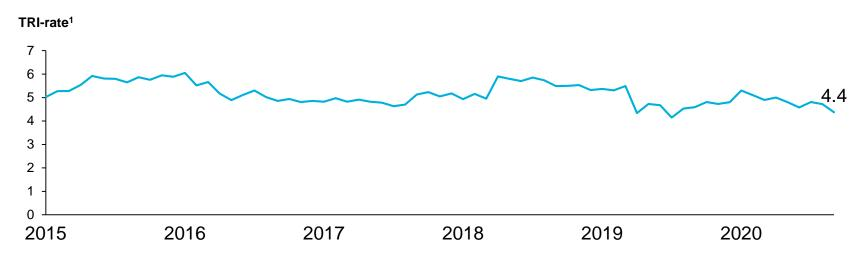
CFO Anne Harris

29 October 2020





Health, safety and environment



- Health and safety
 - A fatal accident at the Tidong hydropower project in India
 - Two other serious work-related injuries
- Environment
 - No serious environmental incidents in the quarter



Key events in Q3



- Nordic power prices still at a low level
- Underlying EBIT of NOK 1100 million and net profit of NOK 1917 million
- Reversal of impairments, positive net effect NOK 1314 million
- Growth initiatives in Brazil and Ireland
- New long-term financial hedging contract



Financial results

NOK million	Q3 2020	Q3 2019	Year to date 2020	Year to date 2019
Operating profit/loss (EBIT) underlying	1 100	1 970	5 090	11 320
Profit before tax	2 355	1 703	1 881	12 418
Net profit	1 917	656	520	7 531

• Q3:

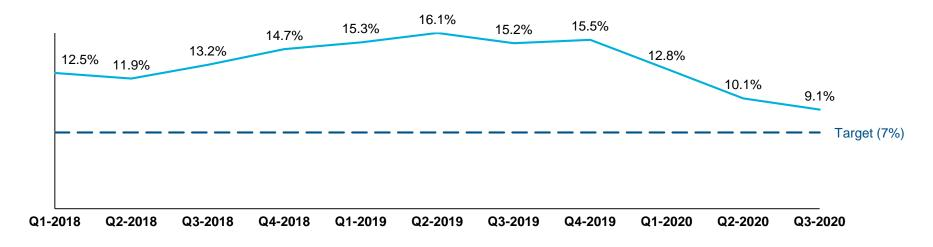
Net profit positively affected by reversal of impairments

Year to date:

- Underlying EBIT year to date down 55%, primarily due to very low Nordic power prices (down 74%)
- Net profit year to date affected by currency effects



Financial performance

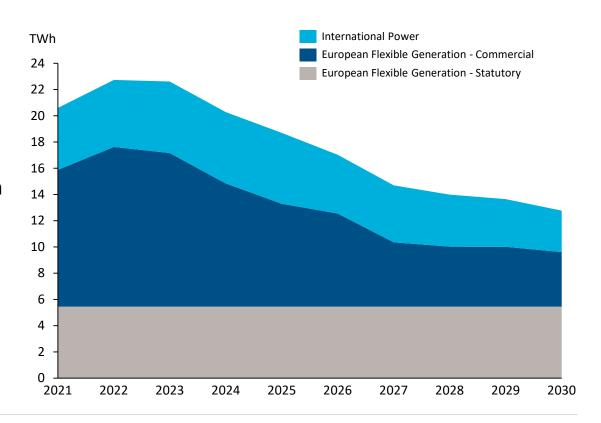


- ▶ 12 months rolling return on capital employed* continued down, but above target of 7%
- Decrease primarily due to a significantly lower underlying EBIT
- Average capital employed increased by 7% compared with year-end 2019



Long-term hedging

- New 15-year financial hedging contract in Q3
- Hedged volume of more than 20 TWh the next years
- Hedged volume has a stabilising effect on earnings

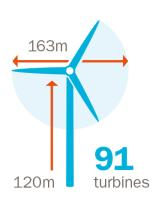




Large wind power project in Brazil

Ventos de Santa Eugenia wind project







Total investment
NOK 4,2 mrd

up to 1 200 jobs during construction

10 wind farms generating

2.3 TWh





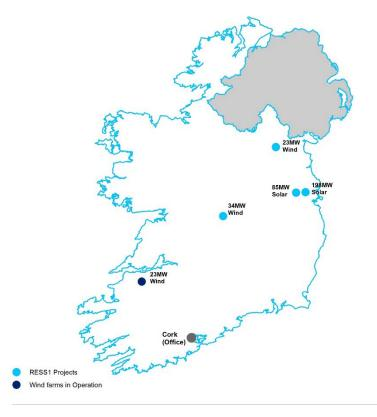
Supplies enough electricity for

1.17 million
Brazilian homes





Successful participation in Irish auction



- Statkraft secured contracts for over 330 MW of renewable power in government auction
- Two wind and two solar projects will be developed towards investment decision
- Large project portfolio in Ireland



Outlook



Energy market

- Short-term Nordic power prices pushed down by hydrology.
 Expected to normalise over time
- Medium- to long-term effects of Covid-19 remain uncertain

Unique assets

- Europe's largest reservoir capacity and flexible power plants enabling revenue optimisation
- Large share of hedging contracts

Strong competitive position

- Solid financial platform
- Low cost hydropower in Europe
- Flexible investment programme aligned with financial capacity

Strong organisational culture

- Solid competence base and highly motivated employees
- Commitment to act in an ethical and socially responsible manner



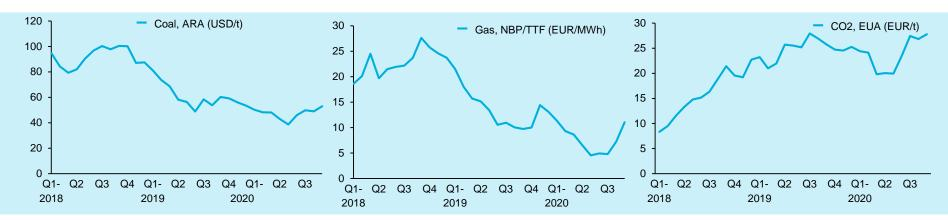
Key figures

NOK million	Q3 2020	Q3 2019	The year 2019
Net operating revenues and other income underlying	4 500	5 013	29 318
Operating profit/loss (EBIT) underlying	1 100	1 970	16 744
Net profit	1 917	656	11 327

- Nordic prices measured in EUR down 74% Q-on-Q
- Overall generation down 3% Q-on-Q

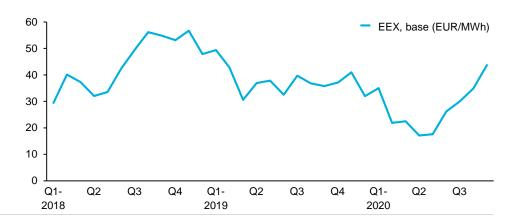


Price drivers and the German power market



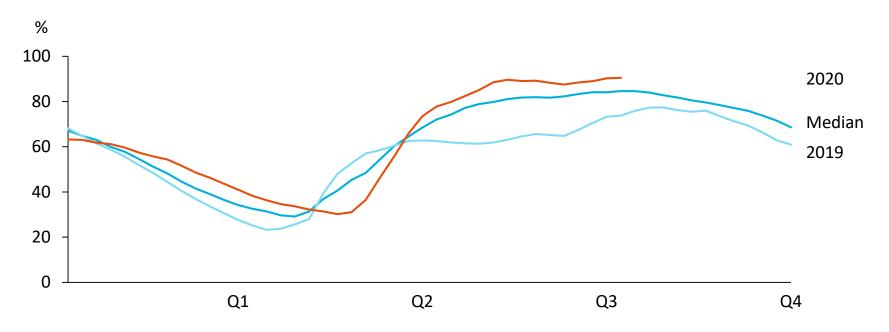
Q3 2020 vs. Q3 2019

- Coal and gas price down
- CO₂ price up
- German power price (base) down 3%





Nordic reservoir level

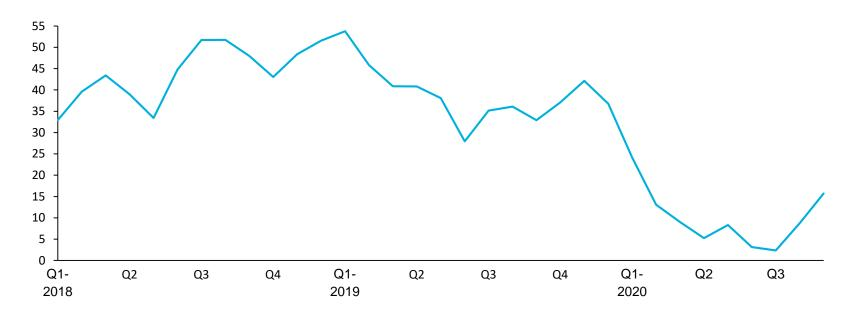


- Hydrological surplus in the Nordic market
- Nordic reservoir level (total market) at 107% of median at the end of September



Nordic system price, monthly average

EUR/MWh



Nordic power prices 9 EUR/MWh, down 74% vs. Q3 2019



Energy management

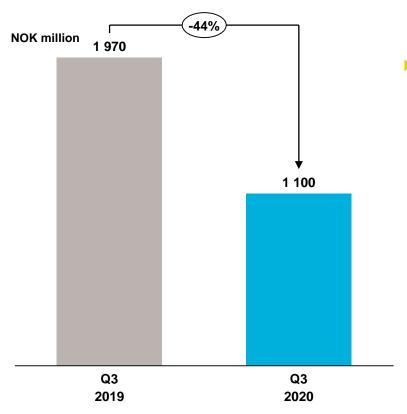




Q3 generation down 3% Q-on-Q			
Technology	TWh	Change in TWh	
Hydropower	11.2	-1.1	
Wind power	0.9	0.2	
Gas power	2.4	0.5	
Bio and solar power	0.1	0.0	
Total	14.5	-0.4	



Negative development in underlying EBIT



- Underlying EBIT down NOK 869 million Q-on-Q
 - Net operating revenues and other incom down NOK
 513 million
 - Operating expenses up NOK 357 million



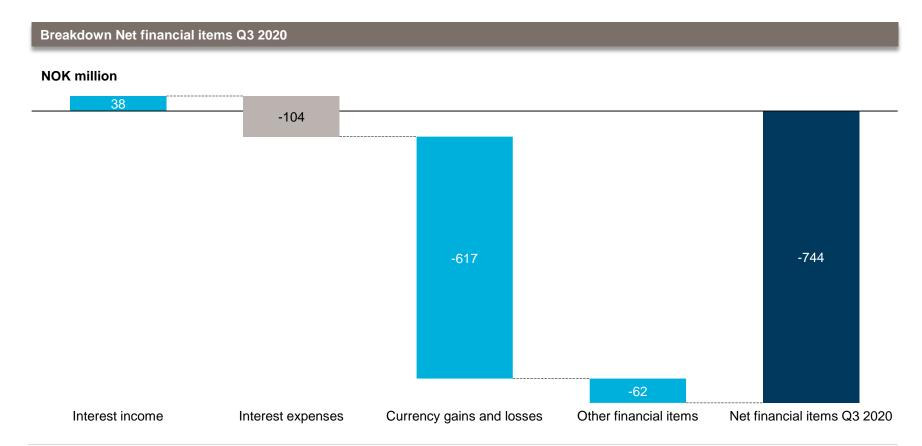
Reversal of impairments and impairments

Consolidated operations	Amount
European Flexible Generation: Gas-fired, pump-storage and biomass assets in Germany	1 764 million (reversal)
International Power: Hydro assets in Peru	116 million (reversal)
European Wind and Solar: Wind assets in Sweden	- 559 million (impairment)
Sum consolidated operations	1 314 million

Equity accounted investments	Amount
International Power: Hydro assets in Chile	- 170 million (impairment)

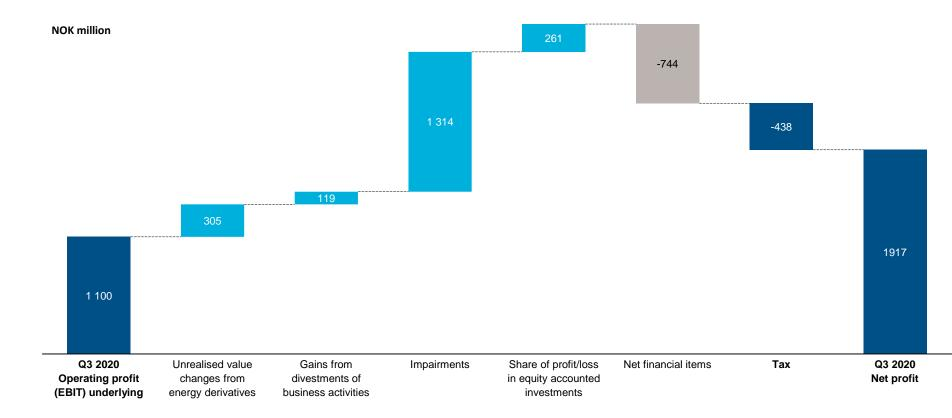


Financial items





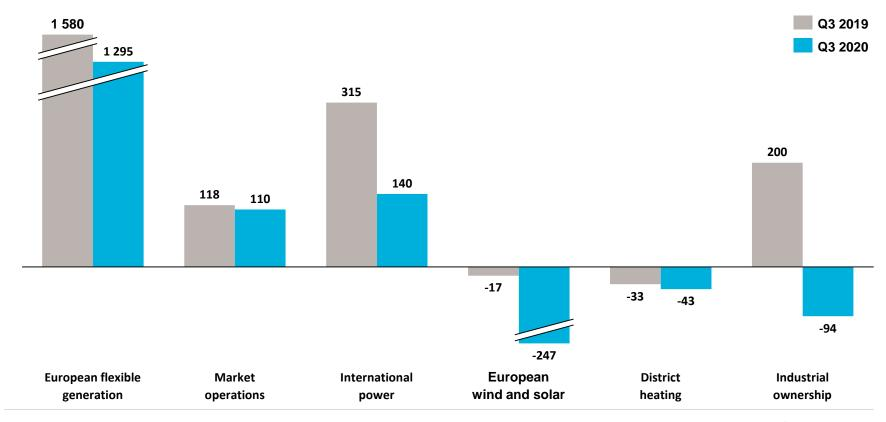
Q3 net profit breakdown





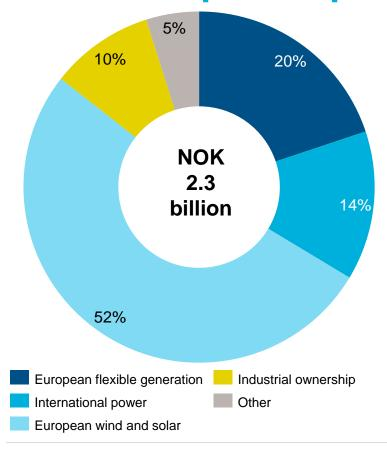
Q3 segment EBIT underlying

NOK million





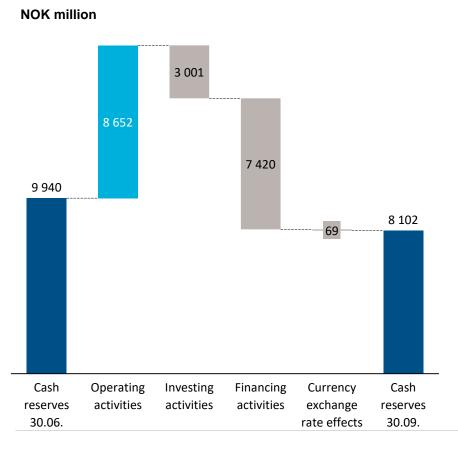
Q3 2020 capital expenditure¹



- Distribution of CAPEX in the quarter:
 - 58% new capacity investments
 - 35% maintenance/other investments
 - 7% shareholdings
- Maintenance primarily related to Nordic hydropower
- Wind power under construction in Norway and UK
- Hydropower under construction in Albania,
 India and Chile
- Year to date investments of NOK 6 billion
 - 56% new capacity investments
 - 34% maintenance/other investments
 - 10% shareholdings



Cash flow and financial position



- NOK 28 billion in net interestbearing debt (NOK 16 billion end of 2019)
- Net interest-bearing debt-equity 22.5%
- Current ratings provide a framework for our investments going forward



Summary



- ▶ 2020 result affected by very low power prices
- Robust financial position and solid foundation to face increased uncertainty
- Investment plan with large degree of flexibility





Investor contacts:

Debt Capital Markets

Vice President Tron Ringstad

Phone: +47 992 93 670

E-mail: Tron.Ringstad@statkraft.com

Funding manager Stephan Skaane

Phone: +47 905 13 652

E-mail: Stephan.Skaane@statkraft.com

Financial information

Vice President Bjørn Inge Nordang

Phone: +47 913 59 865

E-mail: Bjorn.Nordang@statkraft.com

Senior Financial Advisor Arild Ratikainen

Phone: +47 971 74 132

E-mail: Arild.Ratikainen@statkraft.com



www.statkraft.com